



Design, Manufacture & Supply

SFS is the building envelope specialist. We serve the construction industry with fastening solutions for low slope roofing, post-frame construction, metal building systems, commercial construction facades and curtain walls, subframe support systems, offsite and modular construction and mass timber construction.

But we're not just a fastener company. We have designed and developed innovative installation tools that increase productivity and make installation more accurate and easier.

At SFS, our vertically integrated supply chain keeps the fastener production, coating and packaging of our products in our hands. This provides greater assurance that we will live up to our quality, delivery and service commitments.

Together with our expertise, we can help you find the right product and systems for your project.

Table of Contents Impax[™] Self-drill 7 Impax™ Sealer Self-drill 8 Impax™ 410 Stainless 8 ZAC® Impax™ Self-drill and Tapping 8 MAC™ Impax™ Self-drill Self-tapping 10 Flex5 Grade 5 10 Bi-Met 300® 11 **BULB-TITE® Rivets** 11



Intense Color, Ultimate Performance

Our VistaCoat® premium system is a proprietary highperformance finish that is durable, provides exceptional UV and corrosion resistance and is environmentally friendly. This system is designed to endure rigorous fastener applications and provide the highest quality installed product.

SFS has the ability to color match to any panel color, but we've already made it easy by offering a broad pallet of standard colors that match the majority of OEM panels. Check out our online color selector tool – its easy to find the SFS color code to match many OEM panel colors.

If you are a panel manufacturer and want fasteners perfectly matched to your panels, just submit a color chip to us.

SFS Standard VistaCoat® colors

The below chart is a representation of our standard VistaCoat® color offering. Color swatches are a representation only, and not to be used for exact matching.

White

- 014 Bright White
- 001 White
- 348 Bone White
- 330 Warm White
- 818 Sierra White

Brown

- 020 Tan
- 548 Ivory
- 248 Light Stone
- 415 Beige
- 109 Sand Beige
- 422 Taupe
- 230 Desert Brown
- 110 Brown
- 374 Dark Brown

Green

- 385 Patina
- 052 Teal Green
- 660 Hemlock
- 232 Evergreen
- 732 Denali Green
- 228 Green
- 925 Classic Green
- 798 Hartford Green

Red

- 102 Crimson Red
- 928 Terra Cotta
- 890 Red
- 691 Barn Red
- 074 Colonial Red
- 393 Burgundy

Bronze

- 537 Medium Bronze
- 042 Burnished Slate
- 324 Dark Bronze

Blue

- 432 Blue Teal
- **0**12 Blue
- 843 Regal Blue
- 421 Navy

Black

- 023 Black
- 507 Matte Black

Gray

- 850 Ash Gray
- 302 Pearl Gray
- 578 Old Town Gray
- 696 Pewter Gray
- 091 Zinc Gray
- 051 Charcoal Gray416 Slate Gray

Metallic

- 1160 Champagne Metallic
- 1161 Silver Metallic
- 1162 Zactique Metallic
- 1116 Copper Penny Metallic





We're Committed to Service

At SFS, positive customer experience is paramount. We are committed to fulfilling customer requirements by going above and beyond expectations. We blend proactive engineering and holistic add-on services to provide our customers end to end solutions.

Our services at a glance

Engineering services

Our highly creative technical specialists provide a systematic approach. This includes multi-disciplined engineering services which ensure optimal performance of the building envelope.

Services for facade framing systems

We are experts in design development, shop drawings and submittal calculations on complex building facades.

Order and delivery services

Our reliable order processes and worldwide delivery network, ensure complete and on-time as ordered service.

Job site services


Our professional network offers on-site product training.

Tool repair program

We offer quick turn-around repair service of SFS productivity tools.


eLogistics

Our automated logistics processes with track and trace features mean customers spend less time from order to delivery.





Our Online Power Tools



SFS connects you to the information you need with powerful, online tools. Easy to use, these tools take the guess work out of the equation. You can feel confident when you place an order that you will receive exactly what you need.

NVELOPE budget calculator

Quickly and easily estimates the square foot cost of NVELOPE thermally broken cladding support system materials needed for your project.

NVELOPE DesignRX

Design a rainscreen bracket system dependent on factors such as local wind loads, height of the facade, substrate being fixed to, selected cladding material and the cladding zone. All NVELOPE cladding systems can be engineered to project specfic requirements.

Fastener color selector

Makes finding the perfect SFS color match to an OEM panel easy.

Panel clip product finder

Provides all the SFS standing seam roof panel clips that work with your roll forming equipment and attachment method.

VistaVent® ridge ventilation product finder

Identifies the SFS product which is cut to fit your panel profile.

VistaFoam® closure product finder

Three easy ways to find closure cut to fit your panel profile.



Require more information?

This brochure is just an overview of the many products and services SFS has to offer. You may find you need more information before you are ready to buy... and SFS has it available for you. Always feel free to contact us by phone or email. Or visit our website where you can easily find a vast array of information at your fingertips.

Product data sheets

We have indepth product data sheets available on most products published on our website for easy viewing or download. These data sheets provide information on:

- Application
- Features and benefits
- Product specifications
- Engineering drawing
- Performance values
- Product selection
- Installation and application considerations

Ready to buy?


We're here to assist you in your purchase decision and make it easy. Our SFS outside sales force and our inside customer service team are available to answer questions and make your journey a smooth one.

United States

800 234 4533 T +1 610 376 5751 us.construction@sfsintec.biz www.sfsintecusa.com

Canada

866 847 5400 T +1 905 689 5401 ca.info@sfsintec.biz www.sfsintec.ca





Impax[™] self-drill

	Product	Diameter	Threads per inch	Head style/drive	Washer*	Point	Lengths
	#12-14 Impax SD3	#12	14	5/16" HWH	Bond seal	SD3	3/4" to 4"
	1/4-14 Impax Lap	1/4"	14	5/16" HWH	Bond seal	SD1	7/8"
	1/4-14 Impax SD2	1/4"	14	5/16" HWH	Bond seal	SD2	1-1/4" to 1-1/2"
	1/4-14 Impax SD2	1/4"	14	3/8" HWH	Bond seal	SD2	1"
-	1/4-14 Impax SD3	1/4"	14	3/8" HWH	Bond seal	SD3	3/4" to 4"
	#12-24 Impax SD4.5	#12	24	5/16" HWH	Bond seal	SD4.5	1-1/4"
	#12-24 Impax SD5	#12	24	5/16" HWH	Bond seal	SD5	1-1/4" to 2"
	1/4-20 Impax SD5	1/4"	20	3/8" HWH	Bond seal	SD5	3" to 8"
	#10-16 Impax Utility SD3	#10	16	5/16" HWH	Bond seal	SD3	3/4" to 1-1/2"
	#8-18 Impax Utility SD2	#8	18	1/4" HWH	Bond seal	SD2	1/2" to 3/4"

^{*}Available without washer.



Impax™ sealer self-drill

			Threads				
	Product	Diameter	per inch	Head style/drive	Washer	Point	Lengths
A	12-14 Impax sealer	#12	14	5/16" cupped HWH	EPDM	SD3	3/4" to 1-1/2"
	SD3				sealer		
A.	1/4-14 Impax	1/4"	14	5/16" cupped HWH	EPDM	SD1	7/8"
	sealer lap				sealer		

Impax[™] 410 Stainless

		Threads				
Product	Diameter	per inch	Head style/drive	Washer*	Point	Lengths
#12-14 410SS SD3	#12	14	5/16" HWH	Aluminum bond seal	SD3	1 to 1-1/2"
1/4-14 410SS Lap	1/4"	14	5/16" HWH	Aluminum bond seal	SD1	7/8"

^{*}Available without washer.

ZAC[®] Impax[™] self-drill and tapping

Zinc alloy cap that will never red rust

			Threads				
	Product	Diameter	per inch	Head style/drive	Washer	Point	Lengths
************	#12-14 ZAC® SD3	#12	14	3/8" HWH zinc alloy capped	EPDM sealer	SD3	1" to 3"
		#12	14	5/16" HWH zinc alloy capped	EPDM sealer	SD3	1" to 2"
attines .	#1/4-14 ZAC® Lap	1/4"	14	3/8" HWH zinc alloy capped	EPDM sealer	SD1	7/8"
		1/4"	14	5/16" HWH zinc alloy capped	EPDM sealer	SD1	7/8"



ZAC[®] Impax[™] self-drill and tapping continued

Zinc alloy cap that will never red rust

	Product	Diameter	Threads per inch	Head style/drive	Washer	Point	Lengths
	#1/4-14 ZAC®	1/4"	14	3/8" HWH zinc	EPDM	SD2	1-1/4" to 1-1/2"
				alloy capped	sealer		
***************************************		1/4"	14	5/16" HWH zinc	EPDM	SD3	1-1/4"
				alloy capped	sealer		
	#12-24 ZAC®	#12	24	3/8" HWH zinc	EPDM	SD4.5	1-1/4"
				alloy capped	sealer		
		#12	24	3/8" HWH zinc	EPDM	SD5	1-1/4" to 1-1/2"
				alloy capped	sealer		
	1/4-14 ZAC® AB	1/4"	14	3/8" HWH zinc	EPDM	Type AB	1" to 2-1/2"
WINE THE PROPERTY OF THE PROPE				alloy capped	sealer	milled point	
-# -	#17 ZAC® AB	#17	14	3/8" zinc alloy	EPDM	Type AB	1" to 1-1/2"
1111119>>-				capped	sealer		

MAC™ Impax™ Self-drill

304 stainless capped head

		Threads				
Product	Diameter	per inch	Head style/drive	Washer	Point	Lengths
12-14 MAC SD3	#12	14	5/16" HWH stainless capped	EPDM sealer	SD3	1" to 1-1/2"
1/4-14 MAC Lap	#12	14	5/16" HWH stainless capped	EPDM sealer	SD1	7/8"



Self-tapping

Available in carbon steel or 304 stainless steel

			Threads				
	Product	Diameter	per inch	Head style/drive	Washer*	Point	Lengths
h	#14 Type A	#14	10	3/8" HH	Bond seal	Type A	CS 3/4" to 6"
							SS 3/4" to 8"
<u> </u>	1/4-14 Type B	1/4"	14	3/8" HH	Bond seal	Туре В	CS 3/4" to 6"
							SS 3/4" to 8"
	1/4-14 Type AB	1/4"	14	3/8" HH	Bond seal	Type AB	CS 3/4" to 1-1/2"
111111111111111111111111111111111111111							SS 3/4" to 1-1/2"
<u> </u>	#17 Type AB	#17	14	3/8" HH	Bond seal	Type AB	CS 3/4" to 1-1/2"
							SS 3/4" to 1-1/2"

^{*}Available without washer.

Flex5 Grade 5

Selectively hardened alloy steel with Grade 5 performance

		Threads				
 Product	Diameter	per inch	Head style/drive	Washer	Point	Lengths
10-16 Flex5 SD3	#10	16	5/16" HWH	-	SD3	3/4"
12-14 Flex5 SD3	#12	14	5/16" HWH	-	SD3	7/8" to 2"
1/4-14 Flex5 SD3	1/4"	14	3/8" HWH	-	SD3	1" to 2"
1/4-20 Flex5 SD4	1/4"	20	3/8" HWH	-	SD4	1-1/8" to 2-1/2"



Bi-Met 300®

304 stainless fastener with carbon steel point

			Threads				
	Product	Diameter	per inch	Head style/drive	Washer	Point	Lengths
	1/4-14 Bi-Met 300	1/4"	14	3/8" HWH	-	SD2	1" to 2"
	SD2						
	1/4-20 Bi-Met 300	1/4"	20	3/8" HWH	-	SD4	1-1/8" to 2"
	SD4						
el .	1/4-20 Bi-Met 300	1/4"	20	3/8" HWH	-	SD5	2" to 4"
I I I I I I I I I I I I I I I I I I I	SD5						

BULB-TITE® Rivets

Product	Body	Head style/drill point	Substrate
9/32" BULB-TITE® Rivet	Aluminum body and mandrel	Dome head or large flange head	Steel or aluminum
3/16" BULB-TITE® Rivet	Aluminum body and mandrel	Dome head	Steel or aluminum



SFS Group USA, Inc. Division Construction 1045 Spring Street US-Wyomissing, PA 19610

800 234 4533 T +1 610 376 5751 F +1 610 376 8551 us.construction@sfsintec.biz www.sfsintecusa.com SFS – Canada 40 Innovation Drive Dundas, ON L9H 7P3

866 847 5400 T +1 905 689 5401 ca.info@sfsintec.biz www.sfsintec.ca